DESIGN CRITERIA

CODE REFERENCE:
2001 FLORIDA BUILDING CODE
1999 NATIONAL ELECTRICAL CODE
1997 UNIFORM MECHANICAL CODE
1997 UNIFORM PLUMBING CODE
1989 ASHRAE STANDARD 90.1-1989 CODE

HANDICAP CODE REFERENCE
ADAAG CODE

CONSTRUCTION TYPE: V-B
STORIES: 1
OCCUPANCY CLASSIFICATION: B
BUILDING AREA: 176 SQ.FT
OCCUPANCY LOAD: 2
Uo WALLS: .091
Uo ROOF/ CEILING: .NA
Uo FLOORS: NA
BUILDING IS UNCONDITIONED
EXTERIOR WALL FIRE RATING: 0 Hr

SNOW LOAD: 20 P.S.F.
BASIC WIND LOAD: 150 M.P.H. 1.5 IMPORTANCE
WIND EXPOSURE: C
FLOOR LIVE LOAD: 50 P.S.F.
SEISMIC DESIGN CATEGORY: B
SEISMIC USE GROUP: I
ASSUMED ALLOWABLE SOIL PRESSURE: 2500 P.S.F.
SETBACKS: GREATER THAN 30 FEET FROM COMMON OR ASSUMED PROPERTY LINE.
COMPONENTS & CLADDING LOADING:
WALL -46.2 (INTERIOR), -57.1 (END)
BUILDING ENERGY CODE EXEMPT. FBC 13-101.5.3

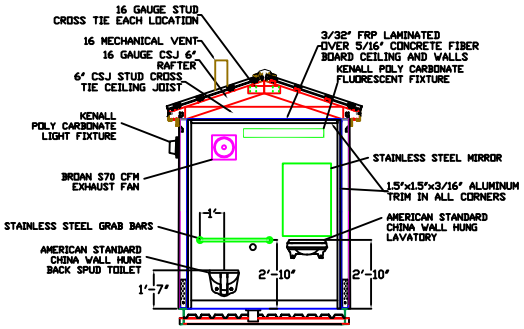

BUILDING SECTION VIEW
LEFT SIDE

ADA H.C. SIGNS

NOTE:
SIGNS SHALL BE INSTALLED ON THE WALL ADJACENT TO THE LATCH SIDE OF THE DOOR. MOUNTING HEIGHT SHALL BE AT 60" A.F.F. TO THE CENTERLINE OF THE SIGN. (DESIGN MAY VARY FROM THAT SHOWN ABOVE)

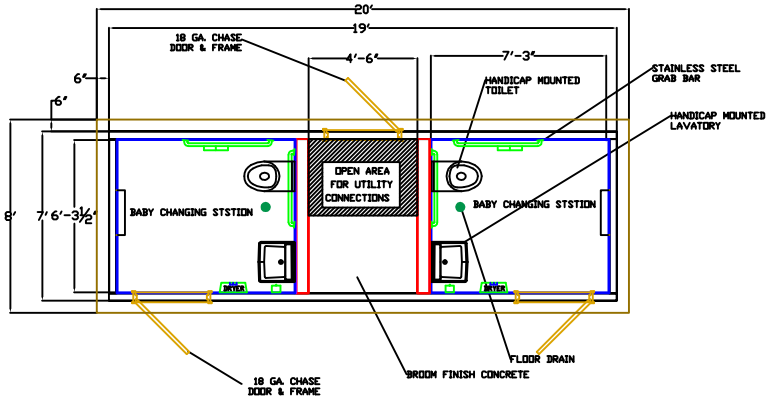

FLOOR PLAN

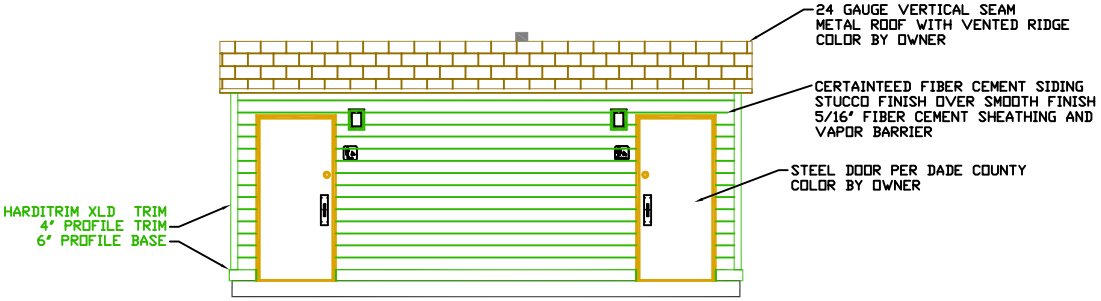

FRONT ELEVATION

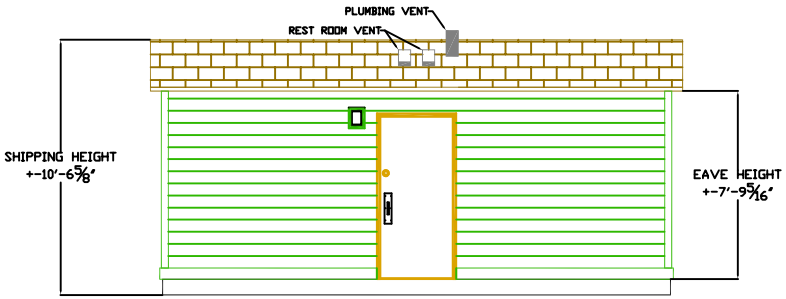

BACK ELEVATION



LEFT ELEVATION

KNEPSHIELD
HUNTER COMPANY

#10 HUNTER TRAIL
P.O. BOX 499
LAGRANGE, KY 40031

◊ SYMBOL: SUPPLIED BY MANUFACTURER AND INSTALLED BY OTHERS.
◊ SYMBOL: SUPPLIED AND INSTALLED BY OTHERS.

SHEET TITLE
ELEVATIONS, GENERAL NOTES, & LEGEND

PROJECT NAME
BROWARD COUNTY SCHOOLS

PROJECT LOCATION
SPRINGDALE, PA

This print is the property of Hunter Knepshield Company, and is not to be used, copied or reproduced without their expressed written permission. This information is confidential and proprietary to Hunter Knepshield Company and is not to be revealed or distributed to others without the permission of Hunter Knepshield Company or used in any manner detrimental to the interest of Hunter Knepshield Company.

IMPORTANT
Note: It is the responsibility of the owner to verify that these plans meet or exceed all governing codes. It is also the responsibility of the owner to obtain plan approvals and all work permits by all governing agencies.

DRAWN	CHECKED	APPROVED	DATE	SCALE

REVISIONS

MARK	DESCRIPTION	DATE

FILE NAME

MODEL #
R22-820

SERIAL #

PROJECT ENGINEER

SHEET
1
8